

R85 ORDER FORM

R85	R85 INTERNAL USE R85 R85 FP33 Ø3				ိ Ø35						WHITE	GREY	DARK ANTHRACITE	TRANSPARENT	E	LECTF	RIC DRIV	/E SOUND	ELECTRONIC STOPS	RATIO	STANDARD	ELERO	SOMFY	SOMFY	
Chain drive system														DARK	TR/	F	For R85 AUTOMAT			ELE					
MANUAL*		2,5x 3,0	0,7				Cassette plast colo				aps'						AXIS SMALL			(DM35S	VariEco S	Mercure	SONESSE 40
SEMI AUTOMAT * 2,2x 2,5 1,1						Mounting bracket up to 1,5m width 2pcs., more than 1,5m 3pcs.									N	NEMO WT SMALL			Х	3	DM35S/BK	SunTop S			
Electric drive system						Chain drive Chain and plastic connectors									NEMO SMALL			Х	Х	DM35ECA/S	SunTop S 868	ALTUS 40 RTS	SONESSE 40 RTS		
AUTOMAT		2,6x 2,6	0,7				type system			Chain safety bracket						ı	NEMO SMALL IO			Х	X			SUNEA 40 io	
SELT BEIGE WHI					ITE	LIGHT GREY					DARK GREY				/ III III III III III III III III III I		BLACK		BROWN		RED	BLUE	YELLOW		
COLLECTION COLOURS	VSR 240	RAL 1015	RAL 1013	RAL 9001	RAL 9010	RAL 9016	RAL 7035	RAL 9006	RAL 7001	RAL 7037	RAL 9007	RAL 7012	DB 703	FSM 71319	RAL 7015	7024	701		RAL 9005	RAL 8014	RAL 8016	VSR 780	RAL 3004	RAL 5014	RAL 1006
SYSTEM CONSTRUCTION																									
	66	LIM	KER	92	350	R85 AU	TOMAT	SCREEN 550		FABRIC COLOUR AND NUMBER									METALISATION			OTHER RAL COLOUR			
FABRIC	SOLTIS	VEROGLIM Acoustics	SUNWORKER	SOLTIS 92	SCREEN 350	SERGE 600	SERGE 1%	FRONT FRONT BACK																	
** total external dir	nension	s required	i.										REMA	ARKS											

DRIVE SIDE Chain's loop TOTAL** HEIGHT QUANTITY L WIDTH No. mm pcs. mm 240 cm 1 2 3 4 5 6 7 8 9 ELECTRIC CONTROL ORDER FORM ATTACHED 10 refers to R85AUTOMAT 11 *) THE BUYER HAS BEEN INFORMED OF THE NECESSITY TO INSTALL THE SAFETY ELEMENTS 12 PREVENTING FROM THE RISK OF STRANGULATION BY THE LOOP refers to MANUAL and SEMI AUTOMAT systems 13 14 CHAIN'S LENGTH SELLECTION ADVICE FOR R85 MA SA SYSTEMS: The chain is provided in a 240 cm or 360 cm loop. 15 For 240 cm distance between a chain and the floor is CASSETTE'S MOUNTING HEIGHT - 120 cm. For 360 cm distance between a chain and the floor is CASSETTE'S MOUNTING HEIGHT - 180 cm. Chain must be mounted at a height not less than 150 cm above the floor. The set contains: a chain safety bracket, two chain's 16 connectors that enable reducing the length of the chain and can be also used as the end stops DELIVERY ADDRESS The Buyer hereby declares that they speak fluent English, understand the statements received and submitted in English, orders submitted, and to have read and accepted General Sales Terms and Conditions, General Warranty Terms and Conditions, Technical-operational documentation and Declaration of performance for external systems, Declaration of Conformity for systems with motor drive and information on safety elements installation for internal systems operated with cord and ball chain, available at https://www.selt.com/dokumenty-en. ORDERING COMPANY, DATE, SIGNATURE

FS / SELT / 081 - 5 - PL 06/2020 SELT Sp.z o.o



INFORMATION ON SAFETY ELEMENTS INSTALLATION

Young children can be strangled when the safety device is not installed and adjusted. Read carefully the instructions and install accordingly.

Elements preventing strangulation available at SELT Sp. z o.o.



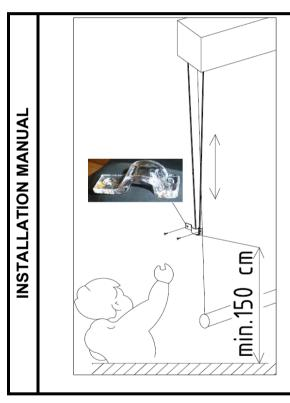


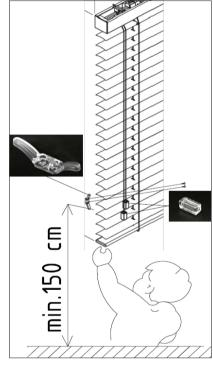


Chain security grip

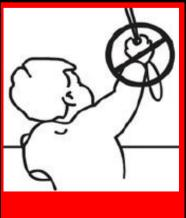


Cord ending





Endings of operation cords were finished with PVC elements (cord endings) to prevent the cords from twisting and creating a loop.



WARNING

- Young children can be strangled by loops in pull cords, chains, tapes and inner cords that operate the product.
- To avoid strangulation and entanglement, keep cords out of the reach of young children. Cords may become wrapped around a child's neck.
- Move beds, cots and furniture away from window covering cords. Do not tie cords together. Make sure cords do not twist.